

SINGLE SHAFT SHREDDERS
TPm SERIES



TPm SERIES Single Shaft Shredders

THE TPM SINGLE SHAFT SHREDDER IS THE PERFECT MACHINE FOR THE SHREEDDING SECTOR.

THE TRAPEZOIDAL BLADES AND THE LOW ROTATIONAL SPEED GUARANTEE AN OPTIMAL PERFORMANCE IN TERMS OF ENERGY CONSUMPTION, PRODUCTION AND MAINTENANCE.

THE STRUCTURE OF THE MACHINE IS MADE OF VERY THICK PLATES, IN ORDER TO GUARANTEE LONG TERM ROBUSTNESS AND RELIABILITY.

A PRESSOR GUARANTEES THE SHREDDING OF BIG DIMENSIONS MATERIAL, AVOIDING ITS CLOGGING. THE MOTORIZATION VARIES ACCORDING TO THE TYPE OF MATERIALS TO SHRED.

A SCREEN IS INSTALLED UNDER THE ROTORS. UNLIKE OTHER SHREDDERS ON THE MARKET, IT'S POSSIBLE TO GET A FINAL HOMOGENOUS GROUND PRODUCT ACCORDING TO THE DIMENSIONS OF THE CHOSEN SCREEN. THE DIMENSIONS OF THE HOLES OF THE SCREEN VARY FROM A RANGE OF 40 TO 400MM. THE PRODUCTIVITY VARIES ACCORDING TO THE DIMENSIONS OF THE SCREEN ITSELF: THE HOURLY OUTPUT INCREASES TOGETHER WITH THE SIZE OF THE HOLE.

THE PLC ALLOWS THE CUSTOMER TO MODIFY CERTAIN OPERATING PARAMETERS AUTONOMOUSLY, OR TO FOLLOW A PRE-SET WORKING CYCLE.

A

ADJUSTABLE TRAVERSE

THE FIXED AND THE ROTARY BLADES ARE MOUNTED ON AN ADJUSTABLE TRAVERSE IN ORDER TO ALWAYS HAVE AN OPTIMAL CUTTING QUALITY.

В

PRESSOR

THE PRESSOR GUARANTEES
THE GRINDING OF LIGHT AND
HEAVY METERIALS.

C

TRAPEZOIDAL BLADES

TOGHETHER WITH THE LOW ROTATIONAL SPEED, THEY GUARANTEE OPTIMAL PERFORMANCE IN TERMS OF ENERGY SAVING, PRODUCTICITY AND MAINTENANCE.

D

TRUCTURE

THE STRUCTURE OF THE MA-CHINE IS MADE OF THICK ELEC-TROWELDED PLATES, ABLE TO ENSURE ROBUSTNESS AND RE-LIABILITY LONG TERM.

HIDRAULIC MOTOR

HYDRAULIC MOTOR WITH AN HYDRAULIC UNIT CONNECTED TO A GEARBOX.









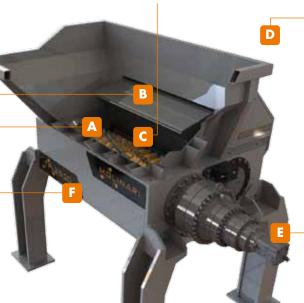







SCREEN

UNLIKE OTHER SHREDDERS ON THE MARKET, A SCREEN IS INTALLED UNDER THE ROTORS. THE SCREEN ALLOWS TO OBTAIN A GROUND PRODUCT VERY HOMOGENEOUS AND DEFINETLY SIZE, ACCORDING TO THE THE HOLES OF THE SCREEN ITSELF. THE DIAMETER OF THE SQUARED HOLES CAN RANGE FROM 40 TO 400MM. THE HOURLY OUTPUT INCREASES TOGHETHER WITH THE SIZE OF THE HOLES.






TPm SERIES Technical Features







MOLINARI S.R.L.

VIA DELL'INDUSTRIA, 4
24010 LENNA (BERGAMO) ITALY
TEL. +39.0345.31.78.01
FAX +39 0345.31.78.27
INFO@MOLINARI-RECYCLING.COM

NEAREST AIRPORT: BGY (BERGAMO)

HIGHWAY EXIT: A4 DALMINE / BERGAMO

